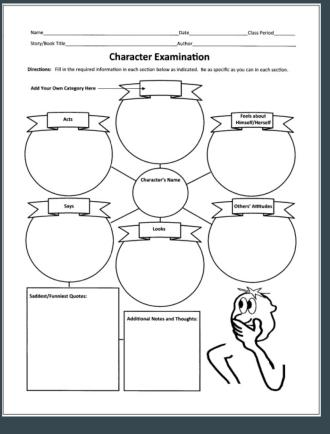
# Examples of Graphic Organizers

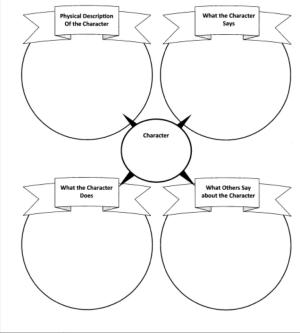
*The Giver* Character and Setting



Name	Date	Class Period
Story/Book Title	Author	

#### Characterization

Directions: There are four ways in which an author develops characters. Write one of your character's names in the center circle. Then, give an example of each characterization method in the appropriate outer circles.



## **Character Analysis**

lame	Date	Class Period
itory/Book Title	Author	


#### **Character Analysis**

Directions: Fill in columns 2 and 3 with the information requested on your character,\_\_\_\_\_

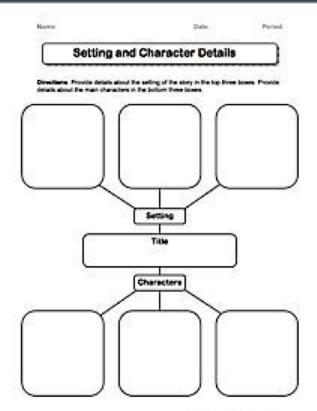
haracter's Attributes	Example or Quotation	What the Example or Quotation Reveals about Your Character
Character's Appearance		
Character's Words		
Character's Thoughts		
Character's Actions		
What other Characters Say or Feel about this Character		

inections: Use the	following character chart to e	11.1.1	
Character	Personality Traits	Actions which Support Trait	Dialogue by or about the Character which Illustrates T

## One character or multiple



### **Character traits**



Freesings care - Free School Muff.

Setting and Character

## **Driving Questions**

- How is Jonas impacted by his city?
- How is he changed by the Giver?
- Is this change good for Jonas? Why or why not?